The Very Hungry Caterpillar

FABRICS BY ERIC CARLE, LLC










Inchin' Along Quilt Design:
Vanilla Latte Quilts

Quilt Size: 56½" x 79"

andoverfabrics.com







Free Pattern Download Available

1384 Broadway New York, NY 10018 Tel. (800) 223-5678 • andoverfabrics.com

Inchin' Along



Introducing Andover Fabrics new collection: The Very Hungry Caterpillar by Eric Carle, LLC Quilt designed by Vanilla Latte Quilts

Quilt finishes 561/2" x 79"

Based on a book that's been adored for years by kids and their moms, Eric Carle's hungry caterpillar fabrics are perennial favorites. Here is a quilt made with simple strips that show the little caterpillar inching along at a steady pace.

Fabric Requirements			
		Yardage	Fabric
Fabric A	border, binding	$1\frac{1}{2}$ yards	3474-M
Fabric B	setting	fat 1/8 yard	3476-Y
Fabric C	setting	$1\frac{1}{4}$ yards	7232-X
2 Lt. Prints	setting	1/4 yard ea.	3475-Y, 7237-XG
6 Med. Prints	setting	½ yard ea.	3475-B, 3475-G, 3477-G, 3477-R, 7237-XB, 7237-XR
2 Dk. Prints Backing	setting	½ yard ea. ½ yards	3476-P, 3477-B 7236-X

Cutting Directions

Note: Read assembly directions before cutting patches. All measurements are cut sizes and include $\frac{1}{4}$ " seam allowances. A fat $\frac{1}{8}$ is a 9" x 20"-22" cut of fabric. Borders include extra length for insurance. WOF designates the width of fabric from selvedge to selvedge (approximately 42" wide).

Fabric A Cut (7) strips 4½" x WOF, pieced to make the following:

(2) side borders $4\frac{1}{2}$ " x 73"

(2) top/bottom borders $4\frac{1}{2}$ " x 59" Cut (7) strips $2\frac{1}{2}$ " x WOF for binding

Fabric B Cut (2) squares $6\frac{3}{4}$ " x $6\frac{3}{4}$ "

Fabric C Fussy-cut (4) strips $3\frac{1}{2}$ " x $42\frac{1}{2}$ "

Fussy-cut (3) strips 31/2" x 361/4"

2 Lt. Prints From each:

Cut (1) strip 63/4" x 361/4"

6 Med. Prints From each:

Cut (1) strip 63/4" x 421/2"

2 Dk. Prints From each:

Cut (1) strip $6\frac{3}{4}$ " x $40\frac{1}{2}$ "

Backing Cut (2) panels 42" x 61", pieced to fit quilt top

with overlap on all sides

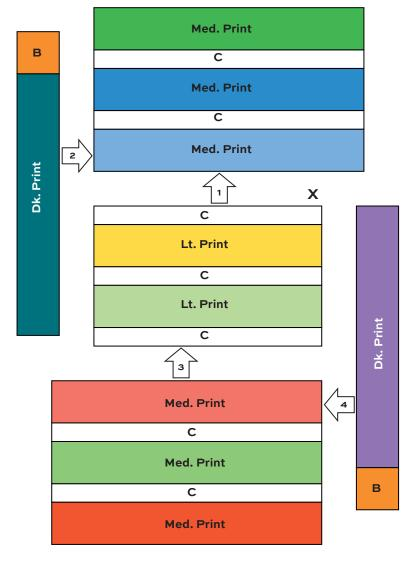
Inchin' Along Quilt

Making the Quilt

- 1. Refer to the Quilt Diagram for the following. Sew 3 Fabric C 361/4" strips together with 2 light print 361/4" strips to make the center panel. Press seam allowances toward the light prints. Set aside.
- **2.** Sew 2 Fabric C 42½" strips together with 3 medium strips to make the top panel as shown. Repeat to make the bottom panel. Set aside.
- **3.** Sew Fabric B squares to an end of the dark blue strip and the dark purple strip. Set aside.
- **4.** The various panels and units are put together in a specific order as shown by the numbers on the Quilt Diagram. The first seam is a "partial seam." Sew the top panel to the shorter center panel, aligning the panels along their left edges (seam #1). Stop the row of stitching about 3" from the right end of the shorter center panel and backstitch (at the "X").
- **5.** Sew the dark blue strip from Step 3 to the left side of this unit (seam #2). Hint: Trim the dark blue strip even with the unit if necessary.
- **6.** Sew the bottom $42\frac{1}{2}$ " panel to the bottom of the quilt (seam #3).
- 7. Sew the purple strip from Step 3 to the right of the quilt (seam #4). Hint: Trim the purple strip even with the unit if necessary.
- 8. Complete the partial seam from Step 4, beginning stitching at the X, and stitching across the end of the purple strip.
- 9. Measure through the center of the quilt from top to bottom and cut 2 Fabric A border strips this length. Sew to the sides. Measure the quilt from side to side, including the borders, and cut 2 Fabric A border strips this length. Sew to the top and bottom.

Finishing the Quilt

10. Layer the quilt with batting and backing and baste. Quilt in the ditch along the strips. Quilt motifs of your choice in the wider strips. Bind to finish the quilt.




Quilt Diagram

The Very Hungry Caterpillar

FABRICS © ERIC CARLE LLC





*Asterisk indicates fabric used in quilt pattern. Fabrics shown are 10% of actual size.





1384 Broadway New York, NY 10018 Tel. (800) 223-5678 • andoverfabrics.com

The Very Hungry Caterpillar

FABRICS © ERIC CARLE LLC

Fabrics shown are 10% of actual size.







Free Pattern Download Available

1384 Broadway New York, NY 10018 Tel. (800) 223-5678 • andoverfabrics.com